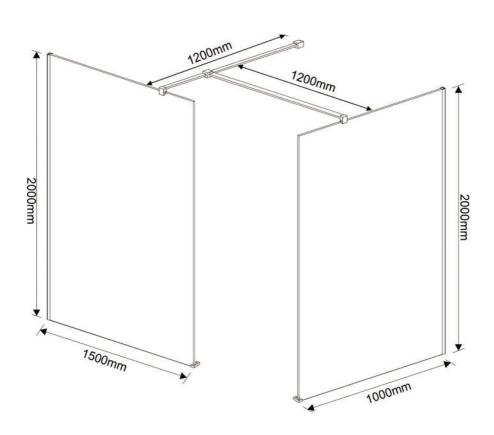
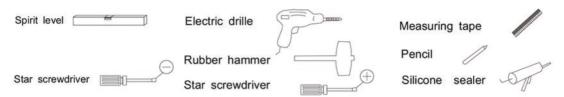
INSTALLATION INSTRUCTION

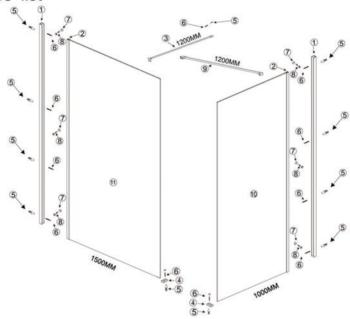
MODEL:CTSHF7502CH+CTSHF7502CHRP CTSHF7502BL +CTSHF7502BLRP



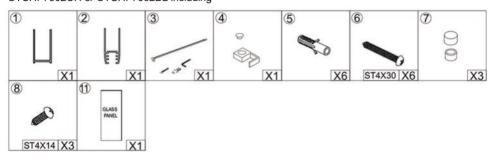
Tools used during installation



Accessories list



CTSHF7502CH or CTSHF7502BL including



CTSH7502CHRP or CTSHF7502BLRP, is sold separately, it is an optional extra, including



